

Information Paper

Developments in New Motor Vehicle Statistics

2001

Information paper

Developments in New Motor Vehicle Statistics

2001

Dennis Trewin Australian Statistician ABS Catalogue no. 9313.0 ISBN 0 642 47830 9

© Commonwealth of Australia 2001

This work is copyright. Apart from any use as permitted under the *Copyright Act* 1968, no part may be reproduced by any process without written permission from AusInfo. Requests or inquiries concerning reproduction should be addressed to the Manager, Legislative Services, AusInfo, GPO Box 84, Canberra, ACT 2601.

In all cases the ABS must be acknowledged as the source when reproducing or quoting any part of an ABS publication or other product.

Produced by the Australian Bureau of Statistics

INQUIRIES

 For further information about these and related statistics, contact the National Information Service on 1300 135 070

INTRODUCTION

- 1. Since the early 1950's the Australian Bureau of Statistics (ABS) has collected and published monthly statistics on New Motor Vehicle Registrations (NMVR). These statistics have provided a proxy for vehicle sales and are mainly used as an indicator of general economic activity. From the early 1990's an alternative data source that measures sales of new vehicles has been available from the Federal Chamber of Automotive Industries (FCAI). Monthly reports on the number of new vehicle sales by make/model are published from the FCAI's VFACTS collection. The aim of the VFACTS collection is to provide detailed data for supply and marketing purposes.
- While the objectives of the NMVR and VFACTS collections are quite 2. different, they each produce outputs which are largely comparable and which have tracked closely for some time. Given this duplication, the ABS will cease its NMVR collection after the release of statistics relating to the month of December 2001. The ABS will publish monthly statistics on sales of new vehicles (based on the VFACTS collection) on a seasonally adjusted and trend basis from January 2002.
- This paper describes the NMVR and VFACTS collections in broad terms, compares differences between them (including the impact on data availability) and sets out the future ABS role in the release of new motor vehicle statistics.

NMVR COLLECTION

- New vehicle registrations are regarded as a good proxy for the sale of new vehicles and are therefore of great interest as an indicator of consumer and business expenditure on motor vehicles. They are considered a key item to assist in measuring the level of economic activity and its change over time.
- 5. The ABS NMVR series provides monthly details of newly manufactured vehicles registered for use on public roads for the first time in the reference month. The statistics include vehicles with diplomatic and consular plates and State and Commonwealth Government owned vehicles other than those belonging to the Defence Services. The data are collected as a by-product of the registration process from each Motor Vehicle Registry (MVR) in Australia.
- 6. The results of the NMVR are made available:
- In a monthly publication, Registrations of New Motor Vehicles, Australia, Preliminary (Cat. no. 9301.0), which includes original, seasonally adjusted and trend data. The publication is normally released on the last Friday of the month following the reference month. The publication is available in hard copy format and can be accessed electronically by subscribers through the ABS website at <www.abs.gov.au>.

NMVR COLLECTION continued

In the form of data CUBES. Two cubes are produced (Products 9303.0.55.001 and 9303.0.55.002). These contain final (clean) monthly data and are released about two weeks after the preliminary publication. The first CUBE includes monthly data for all vehicles (excluding motor cycles) for the latest 36 months classified by State of registration by make and model by vehicle group type (passenger vehicles, light commercial vehicles, trucks, buses and motorcycles) by fuel type. Commercial vehicles are further classified by Gross Vehicle Mass (GVM) and Gross Combination Mass (GCM). The second CUBE contains monthly data for motorcycles for the latest 36 months classified by postcode by State of registration by make and model. The cubes are available electronically through AUSSTATS or as a data consultancy.

VFACTS COLLECTION

- 7. VFACTS is based on retail sales by all FCAI member companies. The purpose of the collection is to meet industry needs for timely, detailed statistics for marketing purposes. The data are provided electronically to FCAI which advises that coverage is virtually 100%. Each reported sale contains attributes or reference to a table of attributes which enable VFACTS to report details of the sale by make and model as well as fuel type, transmission type, GCM and GVM, etc.
- VFACTS data have been produced monthly since 1992 (replacing older collections) with data released on the third working day of the following month to FCAI members. More detailed dealer reports are available 10 days after the end of the month. Pressure from the industry demands that the data are available quickly and FCAI is looking at further improving the timing of delivery. Limited broad level data are made available publicly, usually in the form of press releases. Currently no seasonally adjusted or trend data are published from the VFACTS collection.
- FCAI disseminates detailed data to its paying members using CUBES tailored to individual needs. VFACTS data can be produced down to the postcode level of either the dealer or purchaser.
- 10. Data quality is assured through peer pressure as there is strong competition between dealers/manufacturers and members are prepared to challenge information that does not accord with expectations. VFACTS data are processed by an independent company and the industry regards the output as very reliable. A number of checks are made with various sources before monthly releases are made. Revisions are rarely made to published outputs.
- FCAI expects the VFACTS series to have an indefinite life because demand for the data is strong and they have been able to deliver reliably for the past nine years. At this stage there are no barriers threatening the future of the series.

COMPARISON OF NMVR AND VFACTS

Coverage

- The main gap between VFACTS data and information produced from the ABS NMVR collection is the coverage of motorcycles (currently VFACTS do not collect motorcycle data). Such data are collected in the NMVR collection for completeness; however this vehicle type represents a small component of all registrations (less than 5%) and is not critical as input to macro-economic models such as the Australian National Accounts.
- 13. The NMVR also provides statistics on registrations of plant and equipment (e.g. tractors and bobcats) and unpowered vehicles such as caravans and trailers. Currently, such statistics, while not published, can be made available on a monthly basis as a special data service on request. The VFACTS collection does not provide information on sales of such vehicles.
- With the cessation of the NMVR, there will no longer be any statistics on new registrations (or sales) of motorcycles, plant and equipment and unpowered vehicles. However, the annual Motor Vehicle Census (MVC) conducted by the ABS will continue to provide information which will assist users to analyse characteristics of these vehicle populations.

Geographic data

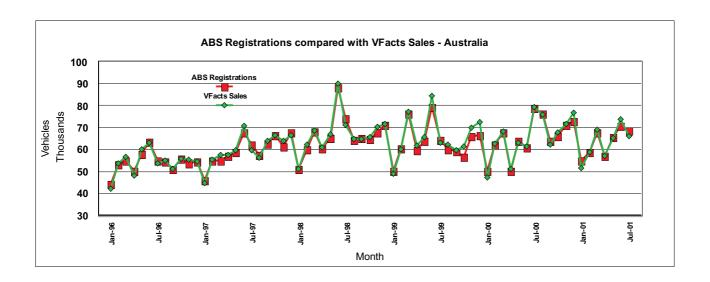
15. Statistics from the NMVR are published at the State/Territory level, but can be made available at the postcode level (reflecting the postcode of the registered owner). Demand for such data is not high. Broad level VFACTS data are generally released publicly at the State/Territory level, but detailed data are made available to FCAI members at the postcode level of either the retailer or purchaser of the vehicle.

General Data Availability

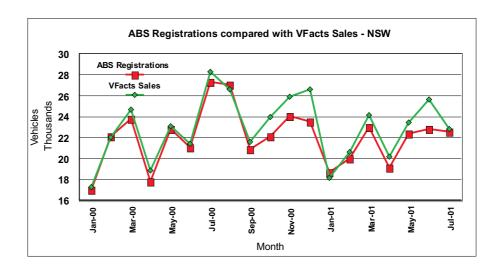
16. VFACTS data are collected daily and released monthly on the third working day of the following month, which is some three weeks earlier than ABS NMVR data. The NMVR series produces a similar range of data items to VFACTS for each vehicle type. Some small differences in the series are expected and reflect slight differences in the scope of the two collections. NMVR data are based on the month when a registration is processed, whereas VFACTS measures when a vehicle is sold (which will generally be the same month as registration). VFACTS data are made available to its members. A limited set of data are made available publicly usually in the form of media releases.

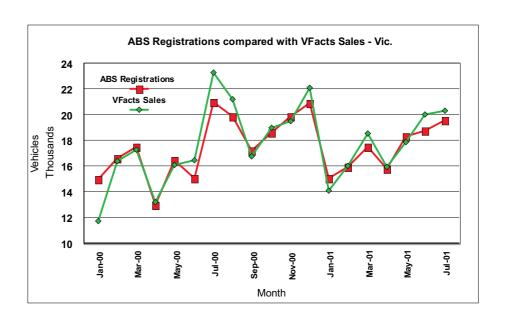
Comparisons at National and State Levels

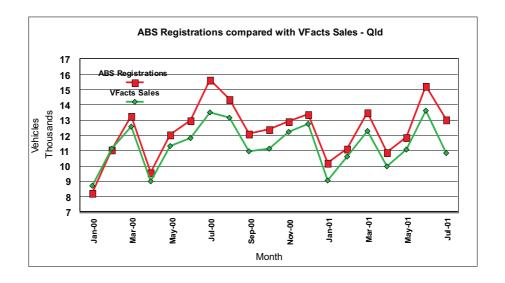
When tracked monthly over the five and a half years to July 2001, 17. the NMVR and VFACTS series align well at the national level, as can be seen from the following graph which shows a comparison of the two series since January 1996.

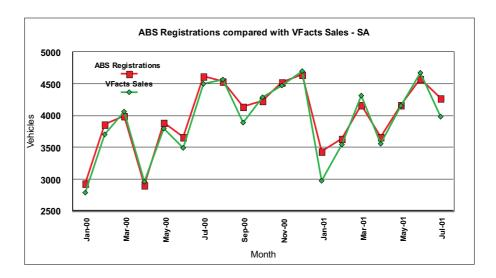


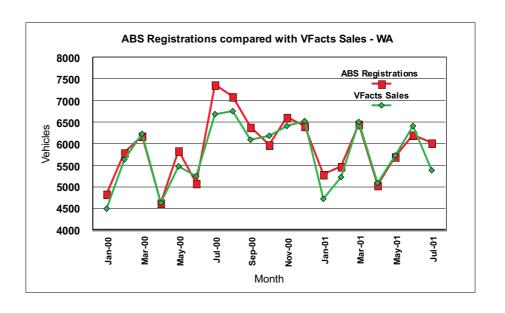
18. When examined for each State and Territory, there is a some variability in the level of sales versus registrations. Such differences, mainly of a minor magnitude, can reflect lags in processing of registrations. Where the differences are consistently higher or lower, it is likely to reflect border effects where State/Territory of sale and registration do not align. However, despite these differences, movements from one month to the next are reasonably consistent, as can be seen in the following graphs which show the VFACTS and NMVR series over the 18 month period ending July 2001.

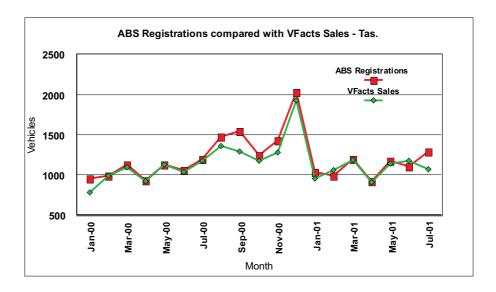


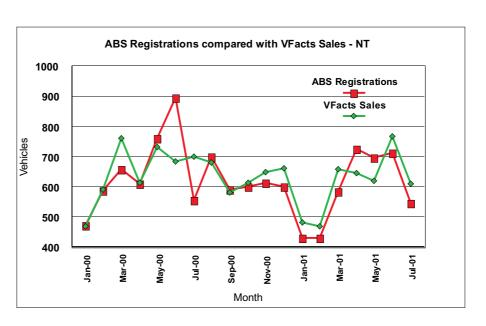


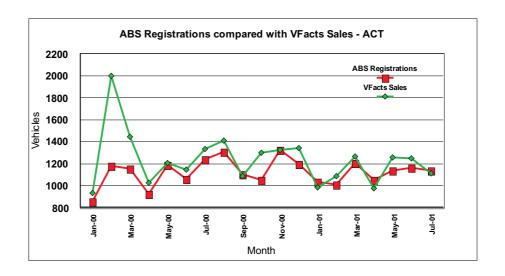












FUTURE ROLE OF THE ABS

- The ABS will cease the monthly NMVR collection following the release of statistics for December 2001, but will continue to publish an economic indicator of new motor vehicle sales based on the VFACTS series. FCAI has agreed to provide ABS with aggregate VFACTS data (i.e. number of vehicles by type and State/Territory of registration) which the ABS will re-release in original, seasonally adjusted and trend terms. These statistics will be released as an electronic product in ABS Cat. no. 9314.0.80.001 through the ABS website at <www.abs.gov.au> and will include tables as shown in Appendix 1. These tables (which are the equivalent of tables 1 and 3 in the current NMVR publication) will also be published in the monthly ABS publication Australian Economic Indicators (Cat. no. 1350.0) within one month of the reference period. Time series data for new motor vehicle sales will also be available electronically through the ABS website at <www.abs.gov.au>. Detailed data such as vehicle make and model or that relating to small areas will not be available from the ABS; such data will only be available from FCAI.
- 20. The ABS will continue to conduct an annual census of motor vehicles. Results are published in Motor Vehicle Census (Cat. no. 9309.0). The Census provides detailed information on the characteristics of all vehicles registered at a point in time. Detailed data from the motor vehicle census are available as special data services on request.

FUTURE ROLE OF THE ABS continued

- 21. In line with the ABS objective of providing a high quality national statistical service, ABS and FCAI have agreed that ABS will:
- closely monitor changes in movements in the VFACTS data series, ensuring that seasonal factors and irregular behaviours are correctly identified and treated appropriately in the adjusted series;
- undertake comparative analysis of VFACTS data with other economic indicators; and
- undertake a comparative analysis of more detailed VFACTS data with that from the annual Motor Vehicle Census (MVC). Such a study will aim to compare vehicles newly registered in the 12 months prior to the census with monthly sales over the same period, making allowances for attrition and the movement of vehicles between States/Territories.
- 22. In addition, the ABS role in the development of classifications and standards will be strengthened. Specifically, ABS will develop and maintain, in conjunction with industry representatives, a vehicle classification system that is more relevant and useful to the industry and to promote its wider use.
- In ceasing the NMVR collection, it is the intention of the ABS to 23. ensure that the needs of users continue to be broadly met, either through the ABS directly or through other agencies.

Australian Bureau of Statistics December 2001

APPENDIX

1 SALES OF NEW MOTOR VEHICLES, BY TYPE

Month	Passenger vehicles	Other vehicles	Total
	ORIGINAL		
2000			
October	XXX	XXX	XXX
November	XXX	XXX	XXX
December	XXX	XXX	XXX
2001	7000	7000	7000
January	XXX	XXX	XXX
February	XXX	XXX	XXX
March	XXX	XXX	XXX
April	XXX	XXX	XXX
May	XXX	XXX	XXX
June	XXX	XXX	XXX
July	XXX	XXX	XXX
August	XXX	XXX	XXX
September	XXX	XXX	XXX
October	XXX	XXX	XXX
November	XXX	XXX	XXX
December	XXX	XXX	XXX
2002			
January	XXX	XXX	XXX
	SEASONALLY ADJUSTED		
2000			
October	XXX	XXX	XXX
November	XXX	XXX	XXX
December	XXX	XXX	XXX
2001			
January	XXX	XXX	XXX
February	XXX	XXX	XXX
March	XXX	XXX	XXX
April	XXX	XXX	XXX
May	XXX	XXX	XXX
June	XXX	XXX	XXX
July	XXX	XXX	XXX
August	XXX	XXX	XXX
September	XXX	XXX	XXX
October	XXX	XXX	XXX
November	XXX	XXX	XXX
December	XXX	XXX	XXX
2002			
January	XXX	XXX	XXX
	TREND ESTIMATES		
2000			
2000			
October	XXX	XXX	XXX
November	XXX	XXX	XXX
December	XXX	XXX	XXX
2001			
January	XXX	XXX	XXX
February	XXX	XXX	XXX
March	XXX	XXX	XXX
April	XXX	XXX	XXX
May	XXX	XXX	XXX
June	XXX	XXX	XXX
July	XXX	XXX	XXX
August	XXX	XXX	XXX
September	XXX	XXX	XXX
October	XXX	XXX	XXX
November	XXX	XXX	XXX
December	XXX	XXX	XXX
2002			
January	XXX	XXX	XXX

Month	New South Wales	Victoria	Queensland	South Australia	Western Australia	Tasmania	Northern Territory	Australian Capital Territory	Australia
World	waics	Victoria	Queensiana	ORIGIN		rasmama	remory	remedy	Australia
2000									
October	XXX	XXX	XXX	XXX	XXX	XXX	XXX	XXX	XXX
November	XXX	XXX	XXX	XXX	XXX	XXX	XXX	XXX	XXX
December	XXX	XXX	XXX	XXX	XXX	XXX	XXX	XXX	XXX
2001									
January	XXX	XXX	XXX	XXX	XXX	XXX	XXX	XXX	XXX
February	XXX	XXX	XXX	XXX	XXX	XXX	XXX	XXX	XXX
March	XXX	XXX	XXX	XXX	XXX	XXX	XXX	XXX	XXX
April	XXX	XXX	XXX	XXX	XXX	XXX	XXX	XXX	XXX
May	XXX	XXX	XXX	XXX	XXX	XXX	XXX	XXX	XXX
June	XXX	XXX	XXX	XXX	XXX	XXX	XXX	XXX	XXX
July	XXX	XXX	XXX	XXX	XXX	XXX	XXX	XXX	XXX
August	XXX	XXX	XXX	XXX	XXX	XXX	XXX	XXX	XXX
September	XXX	XXX	XXX	XXX	XXX	XXX	XXX	XXX	XXX
October November	XXX	XXX	XXX	XXX	XXX	XXX	XXX	XXX	XXX
December	XXX	XXX	XXX	XXX	XXX	XXX	XXX	XXX	XXX
2002	XXX	XXX	XXX	XXX	XXX	XXX	XXX	XXX	XXX
January	XXX	XXX	XXX	xxx	XXX	XXX	XXX	XXX	XXX
January				SEASONALLY					
				SLASONALLI	ADJUSTED				
2000									
October	XXX	XXX	XXX	XXX	XXX	XXX	XXX	XXX	XXX
November	XXX	XXX	XXX	XXX	XXX	XXX	XXX	XXX	XXX
December	XXX	XXX	XXX	XXX	XXX	XXX	XXX	XXX	XXX
2001									
January	XXX	XXX	XXX	XXX	XXX	XXX	XXX	XXX	XXX
February	XXX	XXX	XXX	XXX	XXX	XXX	XXX	XXX	XXX
March	XXX	XXX	XXX	XXX	XXX	XXX	XXX	XXX	XXX
April	XXX	XXX	XXX	XXX	XXX	XXX	XXX	XXX	XXX
May	XXX	XXX	XXX	XXX	XXX	XXX	XXX	XXX	XXX
June	XXX	XXX	XXX	XXX	XXX	XXX	XXX	XXX	XXX
July	XXX	XXX	XXX	XXX	XXX	XXX	XXX	XXX	XXX
August September	XXX	XXX	XXX	XXX XXX	XXX	XXX	XXX	XXX	XXX
October	XXX	XXX	XXX	XXX	XXX	XXX	XXX	XXX	XXX
November	XXX	XXX	XXX	XXX	XXX	XXX	XXX	XXX	XXX
December	XXX	XXX	XXX	XXX	XXX	XXX	XXX	XXX	XXX
2002	7000	7000	7000	7000	7000	7000	7000	7000	7000
January	XXX	XXX	XXX	XXX	XXX	XXX	XXX	XXX	XXX
January	7001	7001	7001	TREND EST		7001	7001	7001	7000
2000									
October	XXX	XXX	XXX	XXX	XXX	XXX	XXX	XXX	XXX
November	XXX	XXX	XXX	XXX	XXX	XXX	XXX	XXX	XXX
December	XXX	XXX	XXX	XXX	XXX	XXX	XXX	XXX	XXX
2001									
January	XXX	XXX	XXX	XXX	XXX	XXX	XXX	XXX	XXX
February	XXX	XXX	XXX	XXX	XXX	XXX	XXX	XXX	XXX
March	XXX	XXX	XXX	XXX	XXX	XXX	XXX	XXX	XXX
April	XXX	XXX	XXX	XXX	XXX	XXX	XXX	XXX	XXX
May	XXX	XXX	XXX	XXX	XXX	XXX	XXX	XXX	XXX
June	XXX	XXX	XXX	XXX	XXX	XXX	XXX	XXX	XXX
July August	XXX	XXX	XXX	XXX XXX	XXX	XXX	XXX	XXX	XXX
September	XXX	XXX	XXX	XXX	XXX	XXX	XXX	XXX	XXX
October	XXX	XXX	XXX	XXX	XXX	XXX	XXX	XXX	XXX
November	XXX	XXX	XXX	XXX	XXX	XXX	XXX	XXX	XXX
December	XXX	XXX	XXX	XXX	XXX	XXX	XXX	XXX	XXX
2002	,,,,,	7000	7000	7000	7000	7000	7000	,,,,,	,,,,,
			XXX	XXX	XXX	XXX	XXX	XXX	

FOR MORE INFORMATION...

INTERNET www.abs.gov.au the ABS web site is the best place to

start for access to summary data from our latest publications, information about the ABS, advice about upcoming releases, our catalogue, and Australia Now—a

statistical profile.

LIBRARY A range of ABS publications is available from public and

tertiary libraries Australia-wide. Contact your nearest library to determine whether it has the ABS statistics you require, or visit our web site for a list of libraries.

CPI INFOLINE For current and historical Consumer Price Index data,

call 1902 981 074 (call cost 77c per minute).

DIAL-A-STATISTIC For the latest figures for National Accounts, Balance of

Payments, Labour Force, Average Weekly Earnings, Estimated Resident Population and the Consumer Price Index call 1900 986 400 (call cost 77c per minute).

INFORMATION SERVICE

Data which have been published and can be provided within five minutes are free of charge. Our information consultants can also help you to access the full range of ABS information—ABS user-pays services can be tailored to your needs, time frame and budget. Publications may be purchased. Specialists are on hand to help you with analytical or methodological advice.

PHONE **1300 135 070**

EMAIL client.services@abs.gov.au

FAX 1300 135 211

POST Client Services, ABS, GPO Box 796, Sydney 1041

WHY NOT SUBSCRIBE?

ABS subscription services provide regular, convenient and prompt deliveries of ABS publications and products as they are released. Email delivery of monthly and quarterly publications is available.

PHONE 1300 366 323

EMAIL subscriptions@abs.gov.au

FAX 03 9615 7848

POST Subscription Services, ABS, GPO Box 2796Y, Melbourne 3001

......

© Commonwealth of Australia 2001



RRP \$10.00